Residential HVAC Gas Heat Pumps: Natural Market Baseline

SAG Market Transformation Working Group
August 29, 2024

Randy Opdyke, Nicole Karpavich



Energy Efficiency Program

Agenda

- 1. Background and Development
- NMB, Methodology, Assumptions, Data Sources
- 3. Next Steps
- 4. Appendix
 - References
 - Sources



NMB Purpose

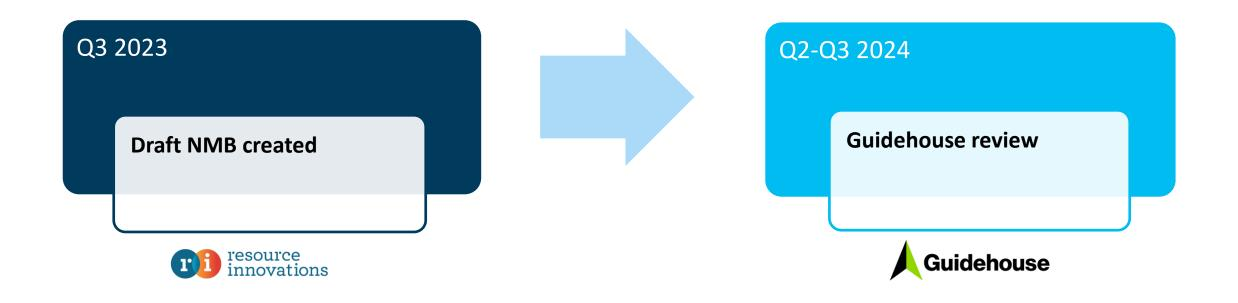
"...a forecast of the future in which no utility-funded energy-efficiency programmatic intervention exists."

Nicor Gas has had the following developed and reviewed:

- ✓ Methodology
- ✓ Data Sources
- ✓ Assumptions

The NMB will be revised over time (on a schedule determined in the Theory Based Evaluation plan) based on new data.

Development & Review Timeline



Guidehouse Natural Market Baseline Review

Data Sources Review

- Guidehouse evaluated the data sources provided by RI for the Residential Gas HVAC NMB, regarding their scope and accuracy, and checked for more recent updated versions.
- Guidehouse reviewed the sources and did not find any discrepancies and confirmed the most recent copies were referenced.

Variables Review

- Guidehouse conducted an in-depth review of RI's methodology for determining NMB variables. This included analyzing given sources and researching market trends.
- Guidehouse found that all variables chosen are well defined and appropriate, with minor comments on how RI may better define
 proxy technologies used to develop the "early years" section of the hybrid model.

Review Follow-Up

- Commercial Availability, 2027: variable to be reviewed during the first NMB review
- Start of Hypergrowth, 2035: variable to be reviewed during subsequent NMB reviews prior to 2028

Recommendations:

- Define all technology measures used as proxies in the Natural Market Baseline.
- Clarify which data in the primary data collection comes from which technology measures (GHPWHs vs. Res Combi).

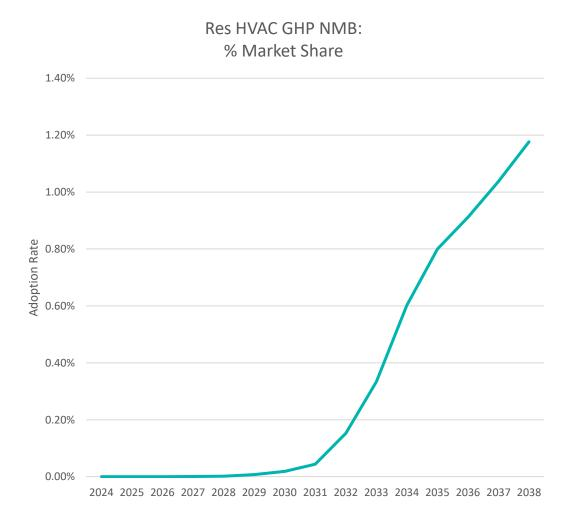


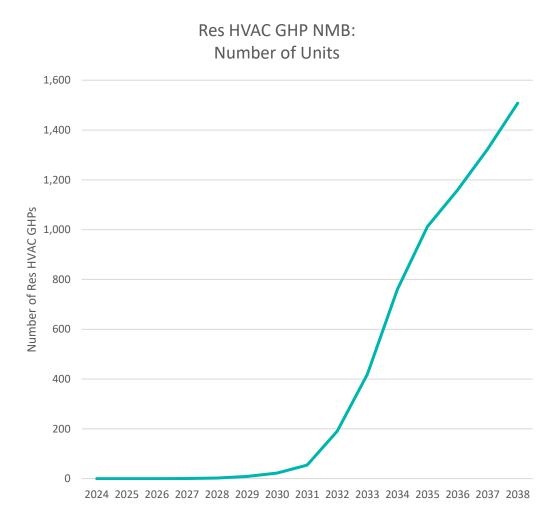
Res HVAC GHPs NMB Forecast 2024 - 2038

Year	Res HVAC GHP Adoption Rate	# Res HVAC GHPs Adopted
2024	0.0000%	0
2025	0.0000%	0
2026	0.0000%	0
2027	0.0003%	0
2028	0.0019%	2
2029	0.0073%	9
2030	0.0183%	23
2031	0.0438%	55

Year	Res HVAC GHP Adoption Rate	# Res HVAC GHPs Adopted
2032	0.1526%	191
2033	0.3334%	419
2034	0.6028%	760
2035	0.8000%	1,013
2036	0.9118%	1,159
2037	1.0370%	1,323
2038	1.1765%	1,508

Res HVAC GHPs NMB 2024 - 2038





NMB Methodology 2024 – 2038 Hybrid Approach Incorporating Two Approaches to Adoption Rate (Market Share)

Goal

Forecast the adoption rate and number of units adopted in the absence of utility intervention as realistically as possible

of NMB Units = # Eligible Units * NMB Market Share

Approach to Forecasting NMB Market Share:

- 1. Early Years 2024 2034: draws on general approach and primary data collected for a similar technology (gas heat pump water heaters)
- 2. Later Years 2035 2038: uses theoretical modified S-Curve

NMB Methodology 2024 – 2038 Estimate Number of Eligible Units

of NMB Units = # Eligible Units * NMB Market Share

Based on Nicor Gas' 2020 TEAPot* residential customer forecast

- Housing types: single family regular and low income
- Heating types: furnace & other fossil space heat, boiler

```
# Eligible Units = \# New Constr_t + \# Turnover_t + \# Early Repl_t

Where:
Furnace & Other: \# Turnovert = (\# Total Res Cust_t - \# New Constr_t) / 20

Boiler: \# Turnovert = (\# Total Res Cust_t - \# New Constr_t) / 25

And:
\# Early Replt = (Total Res Cust_t - New Constr_t - \# Turnover_t) * 1.5%**
```

^{*} TEAPot is Nicor Gas' **T**echnical, **E**conomic and **A**chievable **Pot**ential analysis

^{** 1.5%} is an educated guesstimate

NMB Methodology 2024 – 2038 Hybrid Approach Incorporating Two Approaches to Adoption Rate

1) Early years 2024 - 2034: draws on general approach and primary data collected for a similar technology (GHPWH research)

Adoption Rate = Consideration Rate * Conversion Rate

Where: Consideration Rate² = GHPWH % Installers Familiar * % GHPWH Installers Recommending [of those who are familiar]

Conversion rate is based on Diffusion of Innovation Curve (innovators, early adopters, etc.)

2) Later years 2035 - 2038: uses theoretical modified S-Curve

And:

$$Market \ Penetration = \frac{Maximum \ Market \ Share}{1 + Factor} \left(\frac{Start \ of \ Hypergrowth + \left(\frac{Ramp \ Period}{2}\right) - Current \ Year}{Ramp \ Period} \right)$$

This curve estimates Res HVAC GHP sales (as a % of total heating equipment sales) in each year; does not estimate the cumulative installed Res HVAC GHP stock

NMB Methodology Early Years 2024 - 2034

Early Years 2024-2034: Use Approach and Primary Data from Gas Heat Pump Water Heater Technology

Gas Heat Pump Water Heater (GHPWH) and Res HVAC GHP systems function similarly

- GHPWHs utilize gas heat pump technology for domestic hot water heating
- Res HVAC GHPs utilize gas heat pump technology for space conditioning and domestic hot water heating

Both systems face similar market barriers

- Very limited number of manufacturers
- New/unknown technology by supply chain and consumers
- Substantially higher first cost of GHP options over baseline technologies
- Consumer reliance on supplier recommendations

Early research only focused on GHPWH

• Due to similarities, GHPWH primary data research used as a proxy

NMB Methodology Early Years 2024 - 2034

Adoption Rate = Consideration Rate * Conversion Rate

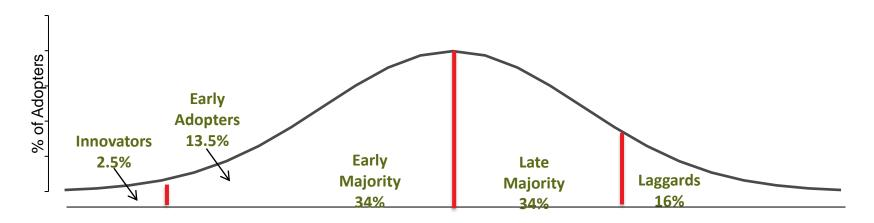
Where:

Consideration Rate² = GHPWH % Installers Familiar * % GHPWH Installers Recommending [of those who are familiar]

And:

Conversion rate is based on Diffusion of Innovation Curve (innovators, early adopters, etc.)

- Conversion Rate based on Diffusion of Innovation Adopter Categories
- Analysis assumes:
 - 50% of "eligible" Innovators (1.25%) adopt Res HVAC GHPs the year they become commercially available (2027); 100% of "eligible" Innovators (2.5%) adopt the next year (2028)
 - 100% of Early Adopters adopt 8 years after all Innovators have adopted (16% in 2035)
 - Adoption between 2028 and 2035 grows linearly



NMB Methodology Later Years 2035 - 2038

Later Years Uses Modified S-Curve*

Variable (equation inputs in blue)	Value	
Curve Shape	S-Curve	
Year product becomes commercially available in the absence of utility intervention	2027	
Forecast start year	2019 (graphs show 2024+)	
Initial Market Share	0.0%	
Start of Hypergrowth	2035	
Ramp Period	30 years	
Takeover Point	2065	
Maximum Market Share	8%	
Factor	81	

$$= \frac{Maximum\ Market\ Share}{1 + Factor}^{\land \left(\frac{Start\ of\ Hypergrowth + \left(\frac{Ramp\ Period}{2}\right) - Current\ Year\right)}{Ramp\ Period}}$$

^{*} Estimates Res HVAC GHP sales (as a % of total heating equipment sales) in each year; does *not* estimate the cumulative installed Res HVAC GHP stock

Methodology

The modified s-curve has 4 main inputs to consider:

- 1. Maximum Market Share: the maximum level of market saturation.
- **2. Start of Hypergrowth:** The point at which a product's market share begins to rapidly accelerate.
- 3. Ramp Period: The period between the start of hypergrowth and takeover point.
- 4. Factor: A factor based on the estimated upper and lower limits of the ramp period.

Factor is a result of defining the upper and lower limits of the ramp period in the s-curve. The equation is as follows, where the upper and lower limits are the percent of total market penetration.

$$Factor = \frac{Upper\ Limit^2}{Lower\ Limit^2}$$

For example, a common factor used in s-curve modeling is 81: $81 = \frac{90^2}{10^2}$

Next Steps for HPW?

1. SAG Feedback on NMB

- A two-week feedback period for comments; Send to:
 - Celia Johnson (<u>celia@celiajohnsonconsulting.com</u>)
 - Randy Opdyke (<u>RWOPDYKE@SOUTHERNCO.COM</u>)

Questions?



Energy Efficiency Program

Appendix

Sources

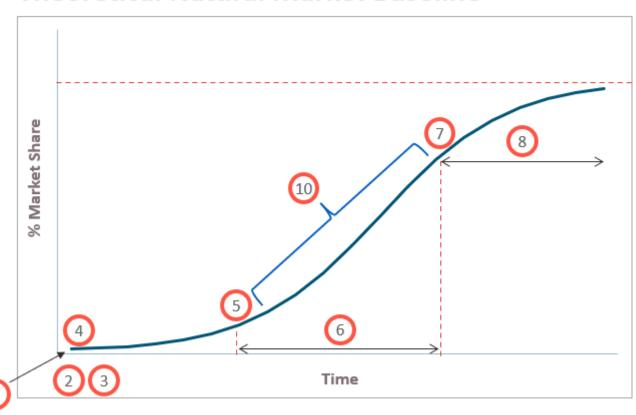
Four publications informed the GHP NMB analysis

Document	Author	Date
North American Residential Combi, Space Heating, and Water Heating Market Characterization Final Report	Russel Research	October 2021
DOE Finalizes Energy Efficiency Standards for Residential Furnaces	U.S. Department of Energy	September 2023
Technical Analysis of DOE Notice of Proposed Rulemaking on Residential Furnace Residential Furnace Minimum Efficiencies	GTI Energy	July 2015
Variable Speed Heat Pump Baseline and Key Assumptions Review	Northwest Energy Efficiency Alliance	June 2023

Res HVAC GHP NMB S-Curve Components

- Adoption Curve Shape
- 2 Year Product Enters Market
- Forecast Start Year
- 4 Initial Market Share
- Start of Hypergrowth*
- 6 Ramp Period*
- 7 Takeover Point
- Maximum Market Share*
- Factor—shape between 5 and 7*

Theoretical Natural Market Baseline



^{*} Key input variable in NMB equation

Diffusion Theory: NMB Equation

Modified S-Curve

$$= \frac{Maximum\ Market\ Share}{1 + Factor}^{\wedge} \frac{Start\ of\ Hypergrowth + \left(\frac{Ramp\ Period}{2}\right) - Current\ Year(t)}{Ramp\ Period}$$



Energy Efficiency Program